## **ENGINEERING EDITIONS** FOR INTEGRATION PURPOSES COMPATIBILITY OVERVIEW









**CALL BUTTONS** 

## D2100E & D2100EA

Connection options:



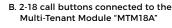
Illuminated Call Button for DoorBird D21x



A. One call button connected to the port for one call button (yellow) of the main



This combination is available through our customized service.



C. 2-56 call buttons connected to the Multi-Tenant Module "MTM56A"

Please contact us via e-mailcustomized@doorbird.com



Illuminated Call Button for DoorBird D11x



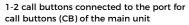
Not compatible



Connection option:



Illuminated stainless steel button for DoorBird D1101KH Classic



This combination is available through



Illuminated stainless steel button for DoorBird D21x





A. One call button connected to the port for one call button (yellow) of the main



our customized service.

Please contact us via e-mail-

customized@doorbird.com



Illuminated stainless steel call button with separate backlit nameplate for DoorBird D21x

B. 2-18 call buttons connected to the Multi-Tenant Module "MTM18A"

C. 2-56 call buttons connected to the Multi-Tenant Module "MTM56A"





Multi-Tenant Module MTM18A



Multi-Tenant Module MTM14E



One Multi-Tenant Module connected to the port for input modules (red) of the main unit

Connection option:

Connection option:

main unit

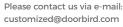


This combination is available through our customized service.



Multi-Tenant Module MTM56A

Only one Multi-Tenant module can be connected to the main unit.





**Module Port Converter** MPCOID21 for connecting a second input module on the D21x series



One Module Port Converter connected to the port for output modules (green) of the



Not compatible

## ENGINEERING EDITIONS FOR INTEGRATION PURPOSES COMPATIBILITY OVERVIEW









|                     | SPARE PARTS  | D2100E & D2100EA  | D1100E  |
|---------------------|--|---|---|
|                     | Fingerprint Reader<br>Module 50                                      | Available combinations:  A. One Fingerprint Reader Module connected to the port for input modules (red) for devices with one call button attached to the main unit  B. One Fingerprint Reader Module connected to the port for output modules (green) with the Module Port Converter "MPCOID21" for devices with Multi-Tenant modules attached to the main unit | Connection option:  One Fingerprint Reader Module connected to the port for add-on modules (COM) of the main unit  Not compatible with Multi-Tenant Modules or Keypad-Modules   |
| L. P.E.             | Keypad Module with 12<br>stainless steel keys for<br>DoorBird D21x   | Available combinations:  A. One Keypad Module connected to the port for input modules (red) for devices with one call button attached to the main unit  B. One Keypad Module connected to the port for output modules (green) with the Module Port Converter "MPCOID21" for devices with Multi-Tenant modules attached to the main unit                         | Connection option:  One Keypad Module connected to the port for add-on modules (COM) of the main unit  Not compatible with Multi-Tenant Modules or Fingerprint Reader Module 50 |
| arter in the second | Keypad Module with 16<br>stainless steel keys for<br>DoorBird D21DKx | Connection option:  One Keypad Module connected to the port for input modules (red) of the main unit  Can only be used in combination with a Display Module.  | Not compatible  |
|                     | Display Module,<br>Color, 3.5 inch,<br>for DoorBird D21DKx           | Connection option:  One Display Module connected to the port for output modules (green) of the main unit  Can only be used in combination with a Keypad Module with 16 keys.  | Not compatible  |
|                     | Info Module for<br>DoorBird D21x                                     | Connection option:  One Info Module connected to the port for output modules (green) of the main unit   | Not compatible  |